Sump Pumps



Model Numbers: D75KA, D150K, DT08K, DT15K, DT22K, DT37K, DT55K & DT75K



FEATURES & BENEFITS

- Corrosion resistant 304 stainless steel shaft, motor shell and fasteners for a long service life and an attractive, lasting appearance
- Open impeller, single channel, centrifugal design with cutting leading edge
 - able to pump soft solids in suspension
 - less susceptible to blockage
 - capable of higher heads/pressure
 - able to cut string like materials, reducing the risk of blockage in pump or pipework
- Double mechanical shaft seal in oil bath with hard faced silicon carbide/ceramic seal on pump side/ sand slinger lip seal for added motor protection and long service life
- Automatic resetting thermal overload for protection against overloading

AUTOMATIC SINGLE CHANNEL SEWAGE PUMP WITH CUTTING IMPELLER

APPLICATION

Ideal for sewage water pumping, sump emptying, septic effluent disposal, water transfer, pumping of light slurries and factory waste and pumping waste water with stringy or long soft solids in suspension.

- D75KA model fitted with automatic float switch with a present float length for safe unattended operation
- All units fitted with10m harmonized cable with bared ends for easy connection to power supply and long life in dirty water
- Mounting base fitted for a firm and stable positioning during installation and operation
- Slide rail kits available for easy removal and re-installation
- Hose tail provided for temporary installations; ideal for use with lay-flat hose (hose clamp not included)
- Available with a choice of single or three phase motors
- Also available in 60Hz model



Sump Pumps

OPERATING LIMITS

Maximum submergence	20m
Maximum operating temperature	40°C
Maximum soft solids	up to 80% of discharge size

Suitable Fluids

Semi-screened sewage or "grey water" of neutral pH containing up to 20% small soft solids or 1% string like solids. Some wear should be expected while pumping hard solids in suspension.

Note: Cutter pumps are not suitable for sanitary products - use Grinder models.

ELECTRICAL DATA				
	Common to all models			
Speed	D75KA, DT08K, D150K, DT15K, DT22K, DT37K	2 pole, 2850 rpm		
	DT55K, DT75K	4 pole, 1450 rpm		
Insulation class	Class F			
IP rating	X8			
Electrical lead	H07RNF x 10m length			
Insulation class	Class F			

	D75KA	D150K	DT08K
Supply voltage	220-250V	220-250V	380-440V
50Hz - Phase	Single	Single	Three
Output power	0.75kW	1.5kW	0.75kW
Full load current	7.5A	14.0A	1.9A
Locked rotor current	22.5A	65.0A	10.5A
Starting	CSIR	CSIR	DOL

	DT15K	DT22K	DT37K	DT55K	DT75K
Supply voltage	380-440V				
50Hz - Phase	Three				
Output power	1.5kW	2.2kW	3.7kW	5.5kW	7.5kW
Full load current	3.0A	4.5A	6.7A	11A	16A
Locked rotor current	22A	31.5A	49A	66A	78A
Starting	DOL				

INSTALLATION & PRIMING

Use a rope to position and retrieve the pump. Do not lower or retrieve the pump using the power lead as this may damage the cable entry seals, causing water leaks and unsafe operation.

Don't use this product for recirculating or filtering swimming pools, spas, etc. While these pumps are built to high safety standards, they are not approved for installations where people will be in the water while they are operating. Don't pump abrasive materials. Sand and grit in the water being pumped will accelerate wear, causing shortened pump life.

Keep your pump clean, particularly in situations where lint, hair or fibrous materials may get bound around the pump shaft. Regular inspection and cleaning will extend pump life.

Make room for the float switch to operate. Automatic models have a float switch to turn them on when the water level rises and turn them off again when it has been pumped down to the safe operating level of the pump. If the float switch is not free to rise and fall, correct pump operation may not be possible.

Don't run your pump dry. Non-automatic models must be switched off manually or by way of an external float/level switch when the water level is reduced to the top of the pump housing.

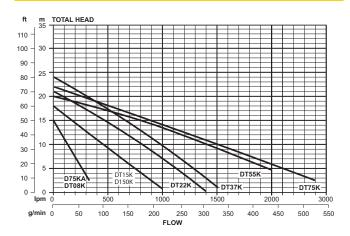
MATERIALS OF CONSTRUCTION PART MATERIAL Impeller Cast iron Cutting tip Tungsten carbide Diffuser plate Hardened case iron Pump casing Cast iron Outlet Cast iron Silicon carbide/ceramic Shaft seal: - pump side - motor side Carbide/ceramic Mechanical seals in captive oil bath with oil seal Shaft seal elastomer Nitrile rubber Pump shaft 304 stainless steel Nitrile rubber O-rings Motor shell 304 stainless steel

HYDRAULIC PERFORMANCE

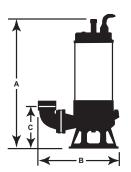
304 stainless steel + NBR

304 stainless steel

HO7RN-F oil resistant



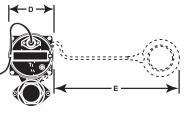
DIMENSIONS (MM)							
Model	А	В	С	D	E	B.S.P.	Net Weight (kg)
D75KA	530	310	160	195	265	2"F	30.0
DT08K	465	310	160	195	N/A	2"F	28.5
D150K	590	360	200	240	N/A	3"F	41.0
DT15K	515	360	200	240	N/A	3"F	37.0
DT22K	560	400	210	240	N/A	3"F	47.0
DT37K	600	450	210	245	N/A	4"F	52.0
DT55K	745	725	380	400	N/A	4"F	85.0
DT75K	795	725	380	400	N/A	4"F	90.0



Handle

Fasteners

Float & power supply leads





daveywater.com

This literature is not a complete guide to product usage. All images provided in this document are for illustration purposes only. Further information is available from your Davey Dealer, Davey Support Centre and from the relevant product Installation and Operating Instructions. Must be read in conjunction with the relevant product Installation and Operating Instructions and all applicable statutory requirements. Product specifications may change without notice. ® Davey is a registered trademark of Davey Water Products Py Ltd. © Davey Water Products Py Ltd 2020.

