GRUNDFOS HOME PRESSURE SYSTEMS



ALL-IN-ONE, SELF-PRIMING BOOSTER WITH BLUETOOTH® CONNECTIVITY



The Grundfos SCALA1 is an all-in-one, self-priming pump with built-in Bluetooth[®] connectivity, making it simple to install, customise, control and troubleshoot using the Grundfos GO App.

- For water sources below pump level Designed with good suction lift capabilities, the SCALA1 is able to draw water up to 8 metres vertically below the level of the pump
- Quiet operation Super quiet operation that won't disturb your family or neighbours
- All-in-one construction Tough, weather resistant outer casing houses the pump, motor and the controller
- Easy installation plug & pump Simply connect the pump inlet and outlet to the pipework, prime the pump, plug into a power outlet and you're ready to pump
- Simple to operate and monitor Seamlessly connect to your SCALA1 using the Bluetooth connected Grundfos GO App.
- Twin Booster For higher flow demand SCALA1 can be easliy be setup as a twin booster. Duty assist and duty standby modes available. Base plate, manifolds, communication cable and fixing screws available as an accessory kit.



SCALA1 Twin Booster with manifold and base plate

PUMP NOISE

SCALA2	SCALA1	Jet Pump Range
47 dB Max.	55 dB Max.	70 dB Max.

PUMP SIZING

	Small House	Medium House	Large House	
Adequate pressure for most single storey dwellings	SCALA1 3-35	SCALA1 3-35	SCALA1 5-55	
High pressure for double storey dwellings and long runs of pipe	SCALA1 3-35	SCALA1 3-35	SCALA1 5-55	
Higher pressure for multi-level dwellings and long runs of pipe			SCALA1 5-55	

* Subject to local legislation









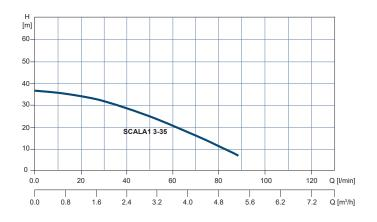
PROTECTION & CONTROL

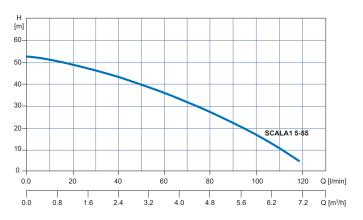
*	SCALA1
Auto Start/Stop	×
Non-Return Valve	 ✓
Dry Run Protection	 ✓
Anti-Cycling Protection	 ✓
Alarm Indication LED	✓
Grundfos GO Bluetooth connectivity	×



TECHNICAL & PERFORMANCE DATA

PERFORMANCE CURVE





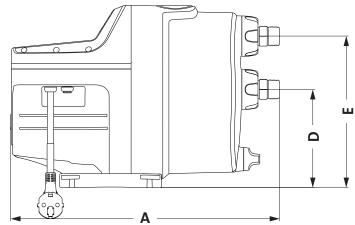
OPERATING CONDITIONS

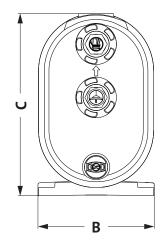
Ambient Temperature	0°C to +55°C
Liquid Temperature	0°C to +45°C
System Pressure	Max. 8 bar
Sound Pressure	Max. 55 dB

TECHNICAL DATA

Power Supply Voltage	230 Volt, 50 Hz
Power Supply Cable	1.5 m with plug
Enclosure Class	Suitable for outdoor installation (IPX4D)
Approvals and Markings	Approved for Drinking Water AS/NZS 4020 C-Tick Compliance

PHYSICAL ATTRIBUTES





Model	Motor Power	Connect	Connections		Dimensions (mm)				
	P2 (kW)	Inlet	Outlet	A (I)	B (w)	C (h)	D (inlet)	E (outlet)	(kg)
SCALA1 3-35	0.60	1" Male	1" Male	466	202	316	171	263	12
SCALA1 5-55	1.00	1" Male	1" Male	466	200	316	171	263	14

